


# Premium Tax Credit (PTC)



## About the Affordable Care Act (ACA)

The Affordable Care Act (ACA) changed the existing health insurance market by:

- Prohibiting insurers from denying coverage or charging higher premiums because of an individual's preexisting conditions
- Creating the Health Insurance Marketplace
- Providing a premium tax credit (PTC) that eligible taxpayers may be able to claim on their federal income tax returns

## Objectives – Premium Tax Credit (PTC)

- Determine who is eligible for the premium tax credit
- Calculate the premium tax credit
- Report taxpayers' premium tax credit on the tax return

# Topics



- Form 1095-A
- Premium Tax Credit
- Claiming the Premium Tax Credit
- Calculating the Premium Tax Credit

## Key Terms


Definitions are always available in the L&LT online Glossary.

- Applicable taxpayer
- Family coverage
- Household income
- Marketplace
- Minimum essential coverage
- Modified Adjusted Gross Income (MAGI)
- Premium tax credit

## Tax Forms applicable to ACA

These forms may indicate the taxpayer or a member of the tax household had health care insurance from the Marketplace or through an employer, but volunteers should rely primarily on their interview with the taxpayer.

- Insurance Cards
- Form 1095-A
- Form 1095-B
- Form 1095-C



## Premium Tax Credit (PTC)

- Taxpayers may choose to have advance payments of the premium tax credit (APTC) or get all of the benefit of the PTC when they claim the credit
- 1095-A Taxpayers who purchased heath insurance from the Marketplace will receive this form.

Form 1095-A	Health I	nsurance Mar	ketplac	e Sta	tement	VOI	⊳⊢	OMB No. 1545-2232			
Department of the Treasury Internal Revenue Service	► Do not attach to your tax return. Keep for your records. CORRECTED 2020 ► Go to www.irs.gov/Form1095A for instructions and the latest information.										
Part I Recipient Information											
1 Marketplace identifier 2 Marketplace-assigned policy number 3 Policy issuer's name								_			
4 Recipient's na 19			_				-				
7 Recipient's sp 20											
10 Policy start date Coverage Information											
13 City or town	Month A. Monthly enrollm		ent premiums	B. Monthly second lowest cost silver plan (SLCSP) premium			C. Monthly advance payment of premium tax credit				
Part II Co 21	January										

## Premium Tax Credit – Federal Poverty Lines

Federal Poverty Line (FPL) states an income amount considered poverty level for the year and is adjusted for family size.

- There are FPLs for 48 states and D.C., Hawaii, and Alaska
- For tax year 2022 (which uses 2021 FPL amounts), residents of one of the 48 contiguous states or Washington, D.C., 100% of FPL is:
  - \$12,880 for one individual
  - \$17,420 for a family of two
  - \$26,500 for a family of four

Review Pub 4012, Federal Poverty Lines

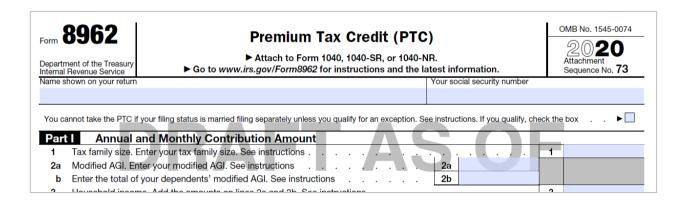
### Claiming the Premium Tax Credit

- Form 8962, Premium Tax Credit, must be filed with the tax return if:
  - The APTC was paid on the taxpayer's behalf or,
  - If APTC was not paid, but the taxpayer wishes to take the PTC
- You should complete Form 8962 only for health insurance coverage in a qualified health plan purchased through a Marketplace. This includes a qualified health plan purchased on HealthCare.gov or through a State Marketplace.
- Certain circumstances, such as divorce, may result in a shared policy and may require a taxpayer to complete Form 8962, Parts IV or V, which are out of scope.

Form 8	962	Premium Tax Credit (PTC)	OMB No. 1545-0074			
Departme Internal R	ent of the Treasury evenue Service	<ul> <li>Attach to Form 1040, 1040-SR, or 1040-NR.</li> <li>Go to www.irs.gov/Form8962 for instructions and the latest information.</li> </ul>	Attachment Sequence No. <b>73</b>			
Name sho	Name shown on your return Your social security number					
You can <b>Part</b>		filing status is married filing separately unless you qualify for an exception. See instructions. If you qualify, che Monthly Contribution Amount	eck the box ►			
1		your tax family size. See instructions	1			
		our modified AGI. See instructions				
b	Enter the total of your	dependents' modified AGI. See instructions				
2	Household income	d the amounte on lines 2e and 2h. See instructions	2			

#### Calculating the Premium Tax Credit

- Form 8962, Premium Tax Credit is used to calculate the credit and reconcile the advance payment of the credit.
- The second lowest cost silver plan (SLCSP) premium is determined by the Marketplace and included on <u>Form 1095-A</u>.
  - Taxpayers can use the information on Form 1095-A to compute their premium tax credit on their tax return and to reconcile the advance credit payments.



## Calculating the Premium Tax Credit

Changes in circumstances that can affect the amount of the actual premium tax credit include:

- Increases or decreases in household income
- Marriage
- Divorce
- Birth or adoption of a child
- Other changes in household composition
- Gaining or losing eligibility for government-sponsored or employer-sponsored health care
- Change in address

## Appendix A-ACA Practice Exercises

- Review the practice exercises from Publication 4491 Appendix: ACA Exercises
- Example 1 Premium Tax Credit with APTC
- Example 2 Premium Tax Credit with APTC for Part-Year Coverage

#### Summary

- The Affordable Care Act addresses health insurance coverage and financial assistance options for individuals and families, including the premium tax credit (PTC).
- Only taxpayers who purchase qualified health care coverage through the Marketplace for themselves or a family member are allowed a PTC.
- The PTC is calculated and the APTC is reconciled on Form 8962.
- Taxpayers will receive Form 1095-A from the Marketplace, which will contain information necessary to complete Form 8962.
- The PTC is claimed on Form 1040, Schedule 3. Any excess APTC that must be repaid is entered on Form 1040, Schedule 2.